

MOSS RENTS

Designed for quick turnarounds, our robust and versatile inventory is ideal for any environment, application and budget. Plus, you'll get the same customer service you've come to expect from us.

Explore our catalog and contact your account team to learn more about how our rental collection can make your project a success.



TABLE OF CONTENTS

- 4 STAGE SETS
- 7 <u>DIVIDERS & WALLS</u>
- 14 PANELS & SIGNS
- 18 <u>COLUMNS, FUNNELS AND TOWERS</u>
- 22 <u>HUDDLE SPACES</u>
- 25 ARCHES, TENTS AND TUNNELS
- 28 <u>SCULPTURAL SHAPES</u>
- 30 <u>LIGHTBOXES</u>
- 32 EZ FABRIC WALL SYSTEMS®
- 43 FREQUENTLY ASKED QUESTIONS
- 44 <u>CONTACT PAGE</u>

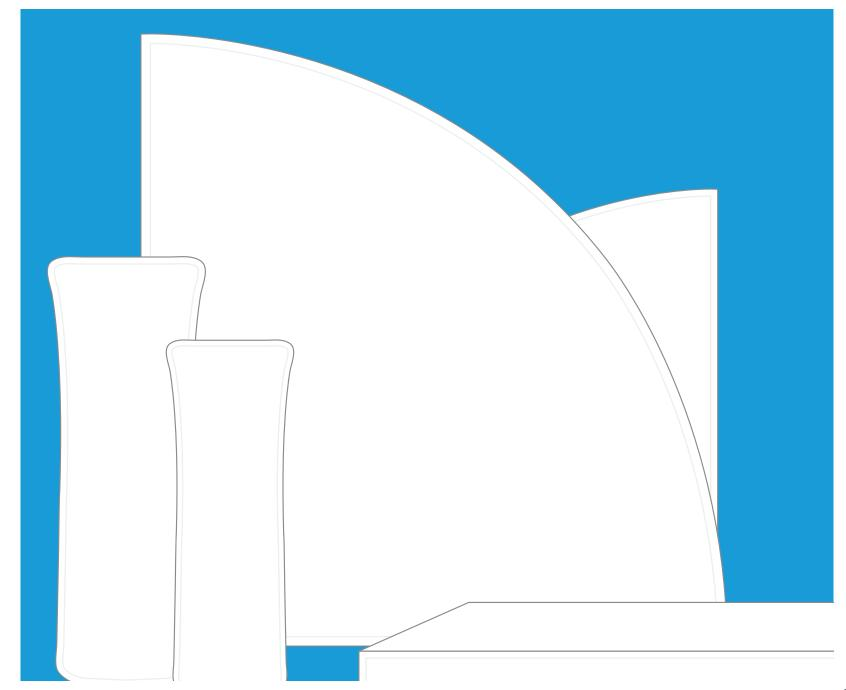


STAGE SETS

Our rental stage sets are designed to transform a stage into an inspired visual destination. Showcase bold dimension and texture for stages of any size.

All rental stage sets feature Aluminum framed Projection Screens optimized for 16:9 content with a black printed border to assist with focusing.

Have your own screens in stock, or plan to use monitors? Not a problem, simply request a quote with that item omitted.





HILLSIDE STAGE

COMPONENTS:

Projection Screen 16:9

(1) 18'2"w x 10'2"h

Rounded Square Wall

- (2) 12'w x 12'h
- (2) 8'w x 8'h

Pillar

- (2) 3'dia. x 10'h
- (2) 2'dia. x 8'h



DIVERGENT STAGE

COMPONENTS:

Projection Screen 16:9

(2) 14'w x 7'10"h

Flat Panel - Tapered

- (2) 15'w x 12'h
- (2) 12'w x 12'h



SURF STAGE

COMPONENTS:

Projection Screen 16:9 (2) 18'2"w x 10'2"h

Curved Panel


(1) 20'w x 8'h

Wave Wall

(3) 10'w x 9'h

Slope Wall

(2) 7'w x 6'h



PLEATED STAGE

COMPONENTS:

Projection Screen 16:9 (2) 18'2"w x 10'2"h

Flat Panel – Tapered

(2) 15'w x 12'h

Flat Panel

(4) 6'w x 12'h

(8) 4'w x 8'h



HELIX STAGE

COMPONENTS:

Projection Screen 16:9

(2) 18'2"w x 10'2"h

Curved Panel

(1) 20'w x 8'h

Wave Wall

(1) 6'w x 9'h

Twist Tower

- (2) 3'w x 10'h
- (2) 3'w x 8'h

Flat Panel

(2) 4'w x 8'h



BOWTIE STAGE

COMPONENTS:

Projection Screen 16:9

(2) 18'2"w x 10'2"h

Curved Panel


- (1) 20'w x 8'h
- (1) 8'w x 8'h

Slope Wall

(2) 7'w x 6'h

Flat Panel

(1) 4'w x 8'h



CHAMPAGNE STAGE

COMPONENTS:

Projection Screen 16:9

- (1) 18'2"w x 10'2"h
- (2) 14'w x 7'-10"h

Champagne Textured Panel

(2) 8'w x 8'h

Flat Panel

- (2) 8'w x 8'h
- (2) 6'w x 12'h

CHECK OUT THE NEXT SECTION FOR INDIVIDUAL ITEMS TO

CREATE YOUR OWN DESIGN

Contact us to discuss printed covers or custom solutions

www.mossinc.com 800.341.1557


DIVIDERS & WALLS

STANDING

Define your space. These versatile walls and dividers are sturdy and graceful. They are shown supported by elegant feet or designed to stand without.

Dividers and wall frame orders can be upgraded with a custom cover that features a graphic print or a textured cut panel.






FLAT PANEL

Sizes:
4'w x 8'h
6'w x 12'h
8'w x 8'h
10'w x 8'h
10'w x 10'h
12'w x 8'h
12w x 12'h
16'w x 8'h
20'w x 8'h

Colors: White



GROOVE FLAT PANEL

Sizes:

10'w x 8'h 20'w x 8'h

Colors:

White



TAPERED FLAT PANEL

Sizes:

12'w x 12'h 15'w x 12'h

Colors:

White



CURVED PANEL

Sizes:

4'w x 8'h x 8"dia - 4'r 8'w x 8'h x 1'dia - 8'r 10'w x 8'h x 1'4"dia - 10'r 20'w x 8'h x 2'9"dia - 20'r

Colors:




GROOVE CURVED PANEL

Sizes:

10'w x 8'h x 1'4"dia - 10'r

Colors:

White




WAVE PANEL

Sizes:

20'w x 8'h x 2'9"dia - 10'r

Colors:

White




WAVE WALL

Sizes:

6'w x 9'h 10'w x 9'h 10'w x 12'h 10'w x 15'h

Colors:

White




WAVE TUNNEL

Sizes:

18'w x 15'h x 11'dia

Colors:



SLOPE WALL

Sizes:


4'w x 8'h 7'w x 6'h 10'w x 8'h

Colors:

White

Notes:

Available in Left and Right



DIVIDE

Sizes: 17'w x 8'h 20'w x 9'h

Colors:

White

Notes:

Available in Left and Right.



CURL WALL

Sizes:

10'w x 8'h

Colors:

White

Notes:


Available in Left and Right



SPIRAL WALL

Sizes: 16′5″dia x 9′h

Colors:



ROUNDED SQUARE WALL

Sizes:

8'w x 8'h 12'w x 12'h 16'w x 16'h

Colors:

White




CREST

Sizes:

10'w x 8'h

Colors:

White



SEMI CIRCLE WALL

Sizes:


16'6"w x 8'9"h x 2'2"dia

Colors:

White

Notes:

Requires additional weight (not included).



CRESCENT

Sizes:

8'3"w x 8'9"h x 2'2"dia 10'2"w x 13'h x 3'3"dia

Colors:

White

Notes:

Available in Left and Right

Requires additional weight (not included).

DIVIDERS & WALLS

TEXTURED

Champagne Textured Panel

Size:

8'h x 8'w

Colors:

White


Details:


This product is designed to create a textured backdrop with the fastest install time on the market, and fewer seams in the pattern that tile based textured backdrops.

Champagne pattern is standard in our rental line; contact us about custom patterns or applying this technique to other frames.

The patterned side is Moss BarrierTex fully opaque fabric; the rear side is Moss BaseTex semi-opaque fabric. Lighting is not included.

See next page for examples of product in use.





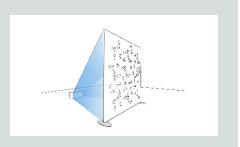
BACKLIT


Sizes:

8'w x 8'h

Notes:

Create an isolated glow. The rear semi-opaque side glows with light and front patterned opaque layer creates a glowing dot effect where the holes are cut.





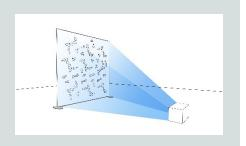
FRONT LIT


Sizes:

8'w x 8'h

Notes:

The starkest visual pattern. Light shines on the patterned opaque front side and creates shadows and dimmer lit areas where the holes are cut.





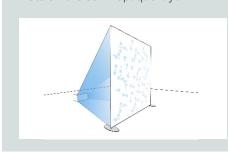
FLIP LIT

Sizes:

8'w x 8'h

Notes:

An ethereal layered pattern. The patterned opaque layer is on the back side to act as a lighting gobo. Light tracks through those holes to project Dots on the semi-opaque layer.





View product video here:

https://youtu.be/42- ksTFMis

Download textured panel catalog:

https://cdn.mossinc.com/wp-content/uploads/2021/01/081 53240/TexturePanels Lookbo ok V2.pdf


Click here for more information


PANELS & SIGNS

HANGING

Dimensional, curved and flat tension fabric products create lightweight shapes that are perfect for ceiling treatments, signage, kiosk backers or hanging walls.

Hang them individually or work with our design team to create a hanging cluster or sculpture. Printing your custom message or solid color arrays is a snap, as is the installation.






PROJECTION SCREEN 16:9

Sizes:

14'w x 7'10"h 18'2"w x 10'2"h

Colors:

White with black border to register projection




FLAT PANEL

Sizes:

6'w x 6'h 8'w x 8'h 10'w x 4'h 10'w x 8'h 10'w x 10'h 16'w x 4'h 16'w x 6'h 20'w x 8'h 20 'w x 10'h

Colors:

White




CURVED PANEL

Sizes:

16'w x 4'h x 2'2"dia - 16'r 20'w x 4'h x 2'9"dia - 20'r 20'w x 8'h x 2'9"dia - 20'r

Colors:

White




WAVE PANEL

Sizes:

16'w x 6'h x 2'2"dia - 8'r 20'w x 4'h x 2'9"dia - 10'r 20'w x 8'h x 2'9"dia - 10'r

Colors:



WAVE PANEL - TAPERED

Sizes:

10'w x 6'2"h x 8'h (tall side)

Colors:

White

Notes:

Available in left & right.



DISC

Sizes:


6'dia 8'dia 10'dia

12'dia

15'dia 20'dia

Colors:

White



DISC SURROUND

Sizes:


10'w x 10'h

Colors:

White

Notes:

Hang or stand (pipe & base not included).



SQUARE SIGN

Sizes:

10'w x 3'6"h 16'w x 4'h 20'w x 4'h

Colors:



CIRCLE SIGN

Sizes:

5'dia. x 2'6"h 8'dia. x 2'6"h 10'dia. x 3'6"h 12'dia. x 3'6"h 15'dia. x 4'h 20'dia. x 4'h

Colors:

White




CUBE

Sizes:

3'w x 3'h 4'w x 4'h 6'w x 6'h

Colors:

White




PINWHEEL

Sizes:

10'w x 3'h x 12'dia 16'w x 4'h x 20'dia

Colors:

White



FOUNTAIN

Sizes:


20'dia x 15'h

Colors:

COLUMNS, FUNNELS AND TOWERS

Heighten the excitement of your designed space. Literally.

From square funnels and columns to tornados and more, these solutions help you create truly immersive experiences. All are floor supported for fast installation at any indoor environment.






PRISM

Sizes:

2'w x 8'h x 2'dia

Colors: White




GROOVE SQUARE COLUMN

Sizes:

3'w x 8'h x 1'6"dia

Colors:

White



COLUMN

Sizes:

6'dia x 12'h

Colors:

White



HOURGLASS COLUMN

Sizes: 3'9"dia top x 12'h x 2'4'dia

Colors:



TWIST TOWER

Sizes:

3'w x 8'h 3'w x 10'h 3'w x 12'h

Colors:

White

Notes:

Width measured at bottom of floor standing tower (same as top).



PILLAR

Sizes:

2'dia x 8'h 3'dia x 10'h

Colors:

White



LIGHT COLUMN

Sizes:

13'dia x 11'6"h

Colors:

White

Notes:

Hang or stand (truss not included).



3D SAIL

Sizes:

4'w x 10'h x 2'dia 4'w x 12'h x 2'dia 4'w x 14'h x 2'dia

Colors:



TORNADO

Sizes:

12'dia top x 16'h x 2'dia 9'dia top x 16'h x 2'dia

Colors:

White

Notes:

Pipe & base not included.



MONOLITH

Sizes: 4'w x 8'h 6'w x 10'h 6'w x 12'h 6'w x 14'h 6'w x 16'h

Colors:

White



Contact us to discuss printed covers or custom solutions


www.mossinc.com 800.341.1557

ARCHES, TENTS AND TUNNELS

Make an entrance. These quality products add visual impact to even the most ordinary spaces. Their iconic shapes establish a dramatic experience from the get-go.

Great options to use at event entrances or to highlight key areas and communicate wayfinding.






ARCH

Sizes:

10'w x 10'h x 6'dia

Colors: White




EVENT ARCH

Sizes:

20'w x 10'h x 3'3"dia 30'w x 15'h x 4'9"dia

Colors: White




ROUNDED ARCH

Sizes:

12'w x 8'h x 3'3"dia

Colors: White




RIBBED ARCH

Sizes:

20'w x 12'h x 2'6"dia

Colors: White



SQUARE TUNNEL

Sizes:

10'w x 12'h x 7'dia 10'w x 11'h x 5'8"dia

Colors:

White




WAVE TUNNEL

Sizes:

18'w x 11'h x 15'dia

Colors:

White



ROUND TUNNEL

Sizes:

10'w x 9' 7.5"h x 10'dia

Colors:

White



OPTIDOME

Sizes:

20'w x 13'4"h

Colors:

SCULPTURAL SHAPES

FORMS AND COUNTERS

Demand attention with these visually stunning forms. Use them alone or group them together for maximum impact.

Lightweight, sturdy and easy to take apart for shipping. Add lighting or custom-printed covers and group them with other products to create the perfect environment.

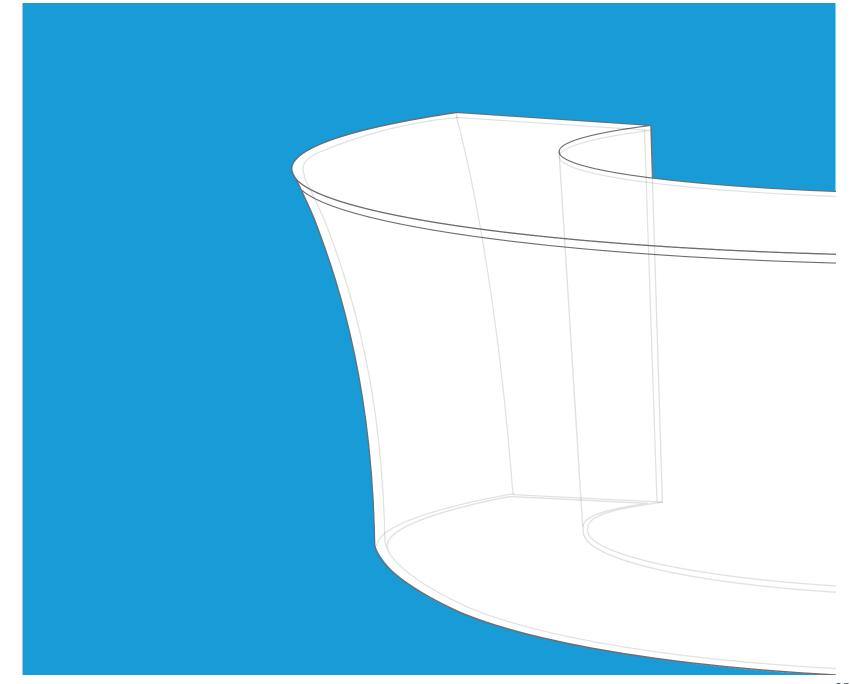


TABLE OF CONTENTS



WAVE FORM

Sizes:


4'w x 4'h x 4'dia

Colors:

White

Notes:

Rent clips for stacking. Fully Enclosed cover.



DIAMOND

Sizes:

15'w x 15'h 20'w x 20'h

Colors:

White

Notes:

Requires rigging



LIGHTBAR - HALF

Sizes:

13'dia x 3'6"h

Colors:

White

Notes:

Light Kits and Gels rented separately.



LIGHTBAR - FULL

Sizes:

10'dia x 3'6"h 13'dia x 3'6"h

Colors:

White


Notes:

Light Kits and Gels rented separately.

LIGHTBOXES

Light it up. Our SEG fabric lightboxes bring luminous sophistication to any environment, combining radiant, backlit graphics with the plug-and-play simplicity of Illuminedge™ LED technology.

Our lightboxes are incredibly quick to assemble. One turn of a single tool is all it takes to securely connect frame sections.





ILLUMINEDGE™ LIGHTBOX 200 MM

Sizes:

4'w x 6'h

Colors:

N/A

Notes:

Double sided-purchased print both sides.



ILLUMINEDGE™ LIGHTBOX 100 MM

Sizes:

5'w x 8'h

Colors:

White, Black

Notes:

Includes backer – front cover purchased print.



ILLUMINEDGE™ LIGHTBOX 150 MM

Sizes:


10'w x 8'h

Colors:

White, Black

Notes:

Includes backer – front cover purchased print.



Contact us to discuss printed covers or custom solutions

www.mossinc.com 800.341.1557

EZ FABRIC WALL SYSTEM®

Flexibility rules with patented EZ Fabric

Walls™. Create rooms, towers, walls, display

areas, entryways – even entire exhibits –

with varying heights and angles using this

modular fabric building system. Accessories

such as doors, monitors and lighting provide

a total modular rental solution.



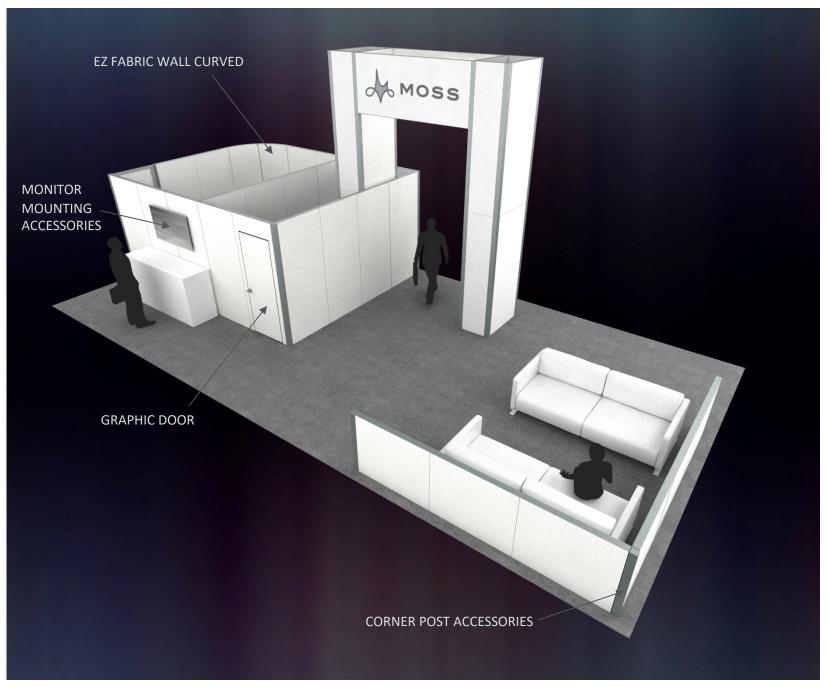
EZ FABRIC WALL SYSTEM®

The industry's best portable and modular tension fabric system is fully scalable so you can build large structures and island exhibits that incorporate all moss rents products.

- Lightweight, compact, and easy to assemble with a single tool saves on installation and shipping costs
- Exclusive tension locks connect walls in seconds
- Illuminedge™ EZ Walls combine standout lightbox brilliance with plug-and-play simplicity
- Custom-printed fabric can span multiple wall sections using patented technology

View product videos here:

https://www.mossinc.com/ez-fabric-wall-modular-wall-system/





EZ WALL II FLAT PANEL

Sizes:

32.5" x 24" 15" x 24" 32.5" x 39" 15" x 39" 32.5" x 46.5" 15" x 78" 32.5" x 78" 15" x 93" 32.5" x 93" 19,5" x 24" 39" x 24" 19.5" x 39" 39" x 39" 19.5" x 46.5" 39" x 46.5" 19.5" x 78" 39" x 78" 19,5" x 93" 39" x 93"

Colors:


Fabric: White

Frame: Anodized Aluminum

Notes:

Welded corners. Ships assembled and

installs in either direction.



EZ WALL CURVED PANEL

Sizes:

31"w x 93"h


Colors:

Fabric: White,

Frame: Anodized Aluminum

Notes:

Welded corners. Ships assembled with hard panel for contour.



GRAPHIC DOOR

Sizes:

39"w x 93"h

(Door opening is 30.6"w x 80.5"h)

Colors:

Fabric: White

Frame: Anodized Aluminum

Notes:

Available Left or Right.



EZ WALL ILLUMINEDGE LIGHTBOX

Sizes:

39"w x 93"h

Colors:

Fabric: White


Frame: Anodized Aluminum

Notes:

Includes backer – front cover purchased print.

Item:

EZIL



EZ WALL II CORNER COLUMN 4 WAY

Create 90° corners between walls, hide structure columns with graphics

Clean uniformed look with gasket fabric edges at the corner points

Heights Available:

93"

78"


39"

32,50" 24"

19.50" 15"

Colors:

Frame: Anodized Aluminum



EZ WALL II CORNER COLUMN SMOOTH

Creates 90° corners between walls with two smooth faces

Channel on only two faces

Heights Available:

93" 78"

39"

32.50"


24"

19.50"

15"

Colors:

Frame: Anodized Aluminum



EZ WALL II ENDCAP

Use to cap the ends of the EZ wall frame panels for a smooth surface finish.

Use along the top of pony walls

Heights Available:

93"

78"

46.50"

39"

32.50"


24"

19.50"

15"

Colors:

Frame: Anodized Aluminum



EZ WALL II HIDDEN CORNER COLUMN

Creates 90° corners between walls to hide structural columns with graphics

Clean, uniform look with gasketed fabric edges at corner points

Heights Available:

93"

78"

46.50"

39"

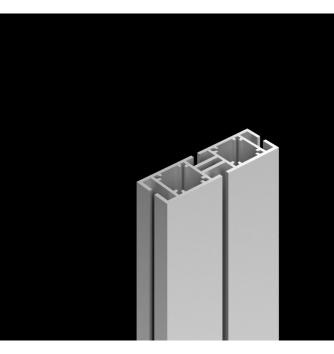
32.50"

24" 19.50"

15"

Colors:

Frame: Anodized Aluminum



EZ WALL II ACCESSORY COLUMN LOW PROFILE

Provide accessory attachment locations between walls

Channel on all 4 sides

Heights Available: 93"


93" 78"

46.50"

39"

Colors:

Frame: Anodized Aluminum



EZ WALL BASEPLATE

RECTANGULAR that attaches with bolted connection

Heights Available:

3.9" x 15.74" 4.9" x 23.6"

Colors:

Frame: Anodized Aluminum





FREQUENTLY ASKED QUESTIONS

Q: Can I project on your products?

A: Absolutely. Our products are designed with lighting and projection in mind.

Q: Do the products come with lighting?

A: Not unless they are specified as lit items, but we can recommend options on the market.

Q: Are the products easy to assemble?

A: Yes, all our products are easy to assemble and come with detailed instructions.

Q: Do you offer design services for rentals?

A: Yes, we're happy to work with you to develop a design solution.

Q: Are rental products available for purchase?

A: Yes, these are a sample of our standard products and we are experts in custom solutions.

Q: Where can I find more information about the products and/or CAD files?

A: Download art templates and 3dmodels at: https://www.mossinc.com/products/

Q: What are the rental term periods?

A: 10 days or 30 days.

Q: Can the products be used outdoors?

A: Our products are intended for indoor use, but your account executive can talk to you about custom solutions for outdoor applications.

Q: Is shipping included in the rental price?

A: Shipping and tax are not included in the product's rental price but can be listed separately on the quote.

HAVE A DIFFERENT QUESTION? CLICK HERE TO SUBMIT A QUESTION OR REQUEST MORE INFORMATION

CONTACT PAGE

FRANKLIN PARK, ILLINOIS GLOBAL HEADQUARTERS

10501 Seymour Ave., Suite #200 Franklin Park, IL 60131 USA 800.341.1557

POZNAŃ, POLAND

Poznańska 38, 62-020 Jasin, Poland +48 (0) 608-415 847

LENNESTADT, GERMANY

Wigeystraße 18 – 20 57368 Lennestadt, Germany +49 2723 96680

SAINT NEOTS, UK

Eltisley Business Park, Abbotsley, St. Neots PE19 6TX, United Kingdom +44 1767 677946

www.mossinc.com

THE ULTIMATE PARTNERSHIP EXPERIENCE